# Effective Vaccine Management (EVM) Global Data Analysis 2010-2013

Update: WHO EVM database, December 2014

EVM - setting a standard for the vaccine supply chain







#### The Effective Vaccine Management (EVM) Assessment





#### What does EVM assess?

■ EVM assesses each level of the supply chain

#### Primary level (PR):

Vaccine stores that receive vaccine direct from an international vaccine manufacturer or distributors or a local vaccine manufacturer.

#### **Sub-national level (SN):**

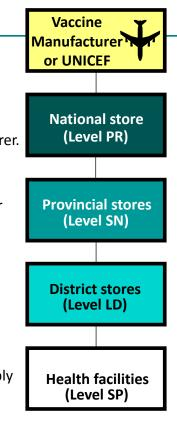
Vaccine stores that receive vaccine from a primary store or higher level sub-national store. There may be 0, 1, or more SN levels.

#### **Lowest distribution level (LD):**

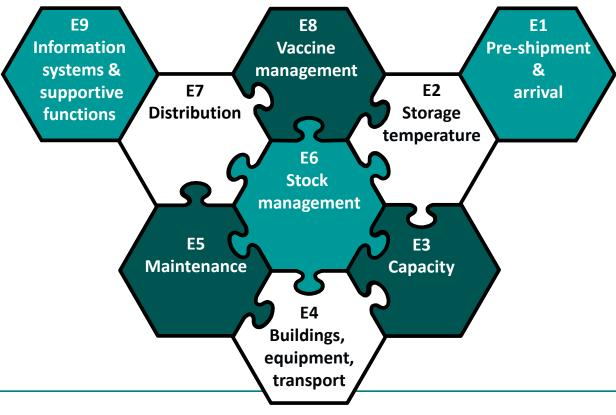
Vaccine stores that receive vaccine from a primary level or a subnational store and supply vaccine to one or more health facilities.

#### **Service point level (SP):**

Facilities that receive vaccine from any higher level store and supply immunization services.



■ EVM assesses 9 areas of vaccine management – the 9 EVM "Criteria"



#### **How does EVM assess?**

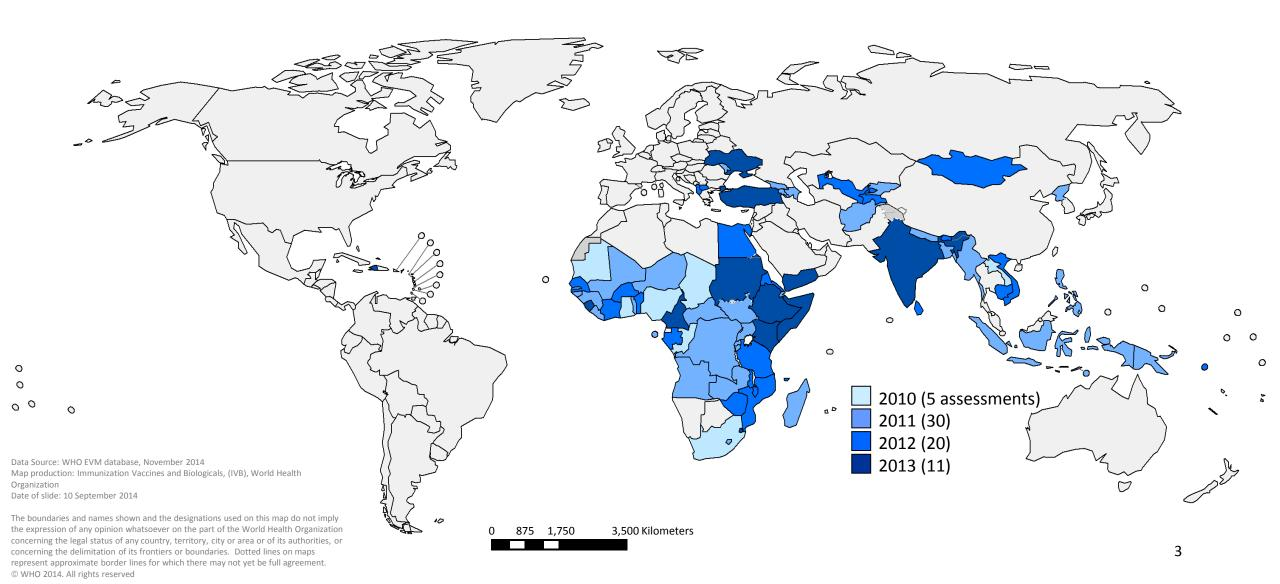
- □ A representative sample of sites is selected at each level of the supply chain.
- **Each of the 9 EVM Criteria is assessed at each supply chain level by observation, inspection of infrastructure and records, and by interview of staff.**
- ☐ Process and performance indicators are evaluated in each of the 9 areas at each level.
- ☐ Indicator scores are combined to give criterion scores for each area at each level.
- ☐ An area of vaccine management is considered "Effective" if its criterion score is greater than or equal to 80% the EVM standard.

#### Assessments (2010-2013)





- ☐ 75 countries have conducted at least one EVM assessment between 2010 and 2013.
- 4 countries, Senegal, Vietnam, Cameroon and Sierra Leone, have conducted 2 assessments.
- ☐ For those countries that have conducted 2 assessments, only the years of the most recent assessments are shown.



## **EVM Criterion Scores**

2010-2013

Update: WHO EVM database, December 2014

**EVM** – setting a standard for the vaccine supply chain





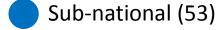


#### **EVM Criterion Scores** (2010-2013)

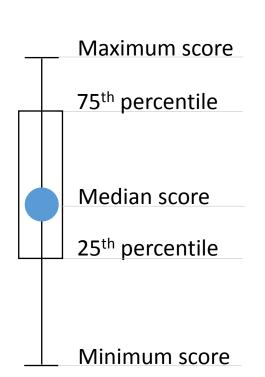


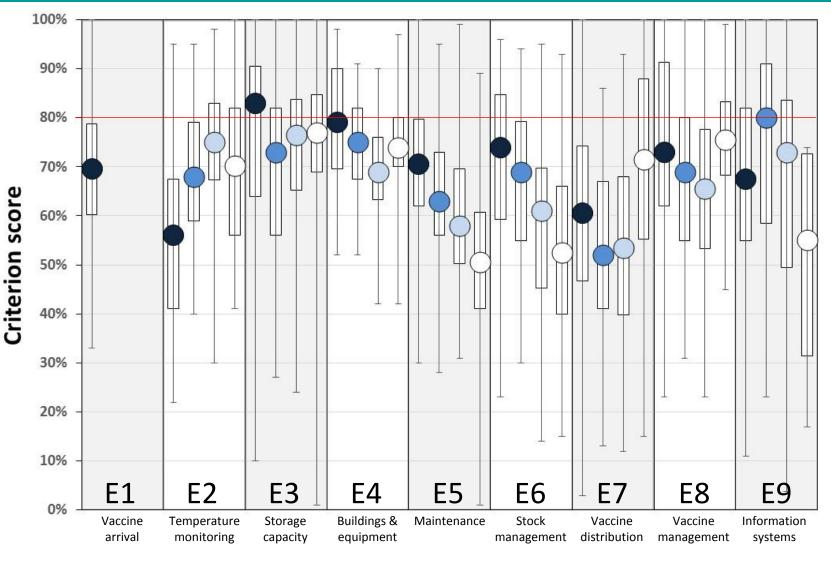






- Lowest distribution (70)
- Service point (70)





- ☐ Globally, there is a broad range of performance in each criterion at each level; only E3 at the primary level has a median score above 80%.
- □ E3 Storage and transport capacity and E4 buildings and equipment are relatively strong at each level of the supply chain.
- Among the weakest areas are **E2 Temperature monitoring** at the national level, **E5 Maintenance** at the lower levels, **E6 Stock management** at the lower levels, and **E7 Distribution** to the lower levels.

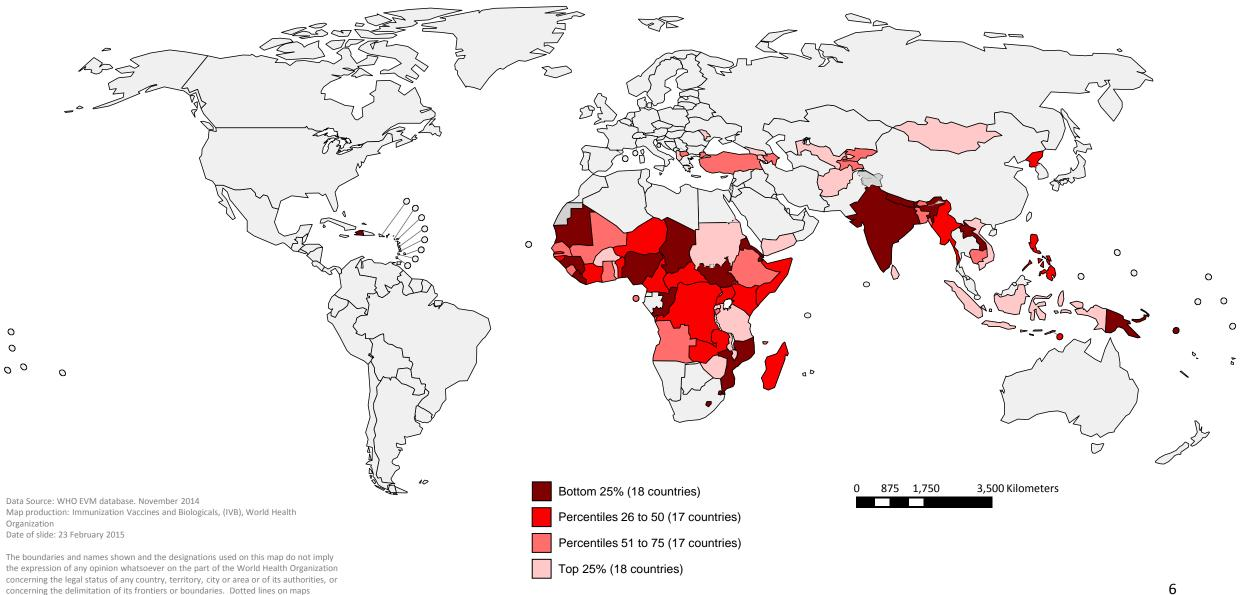
#### **EVM Country Composite Scores** (2010-2013)

represent approximate border lines for which there may not yet be full agreement.

© WHO 2014. All rights reserved







# **EVM Criterion Scores by Region**

2010-2013

Update: WHO EVM database, December 2014

EVM - setting a standard for the vaccine supply chain



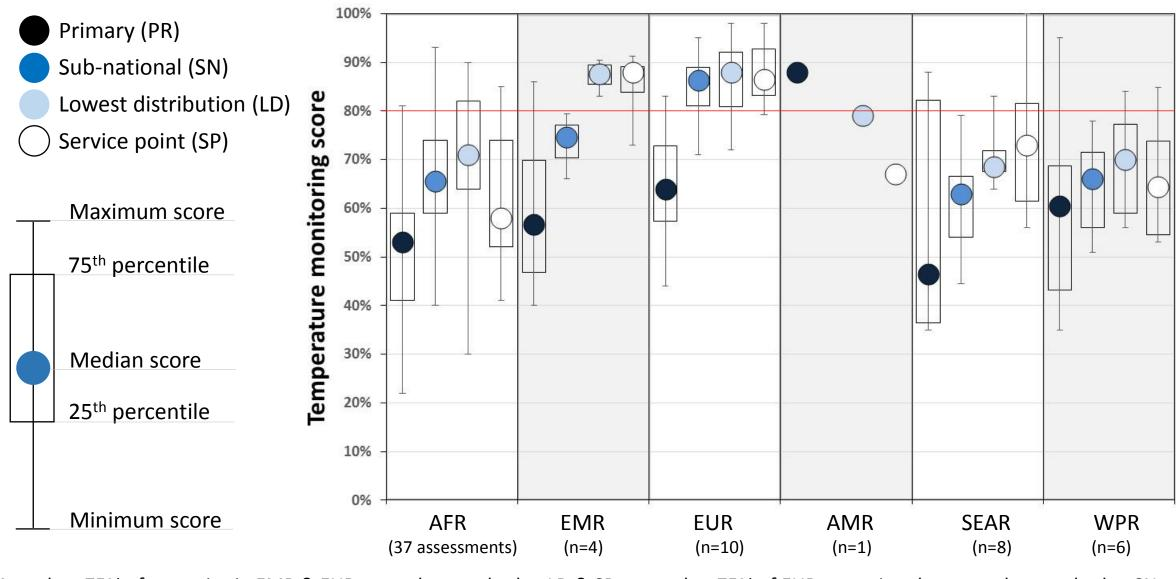




## E2 Temperature monitoring (2010-2013)





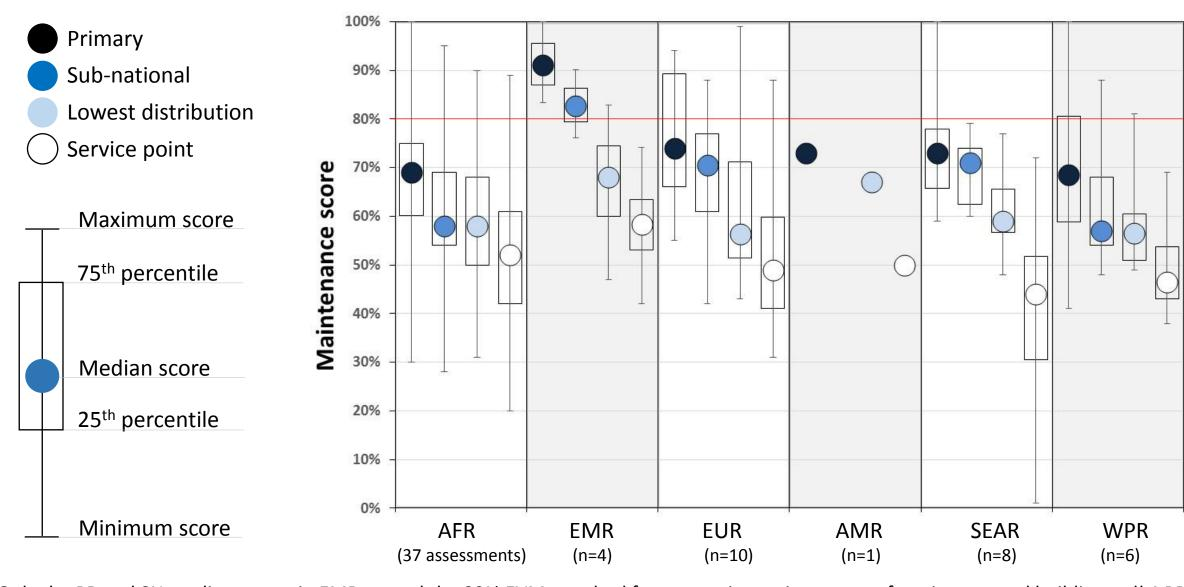


- ☐ More than 75% of countries in EMR & EUR meet the standard at LD & SP; more that 75% of EUR countries also meet the standard at SN.
- ☐ Otherwise, with very few exceptions, temperature monitoring is below the EVM standard of >= 80%.
- ☐ The PR E2 scores are low in all countries in all regions.

#### **E5 Maintenance** (2010-2013)





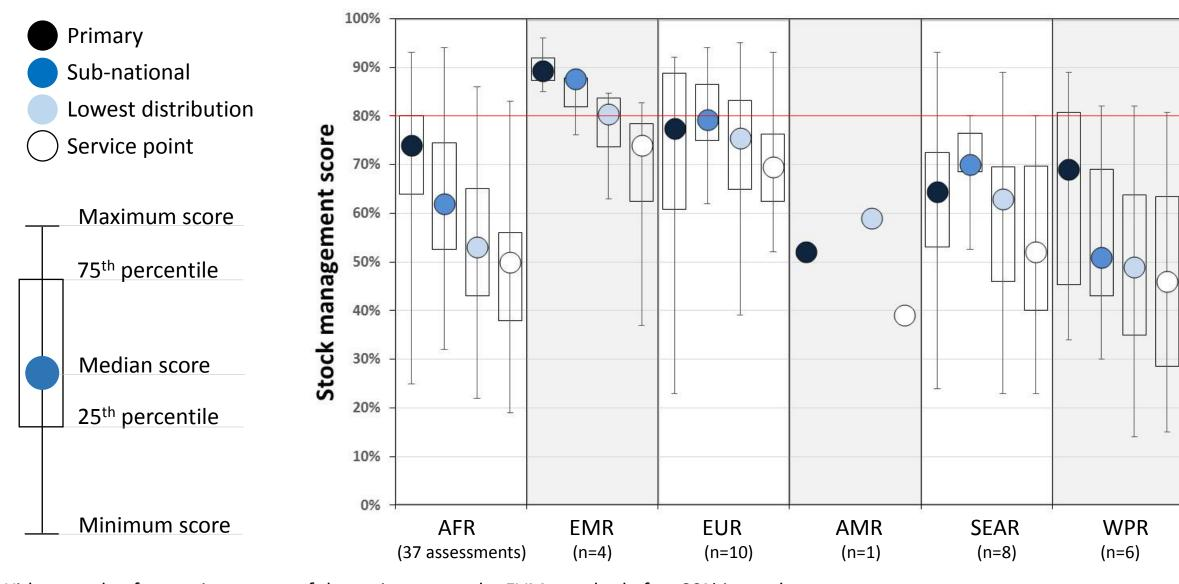


- Only the PR and SN median scores in EMR exceed the 80% EVM standard for preventive maintenance of equipment and buildings; all 4 PR stores and 3 of the 4 SN levels assessed meet the EVM standard.
- ☐ The maintenance of cold chain infrastructure gets progressively weaker as vaccine flows through the supply chain from PR to SP.

## E6 Stock management (2010-2013)





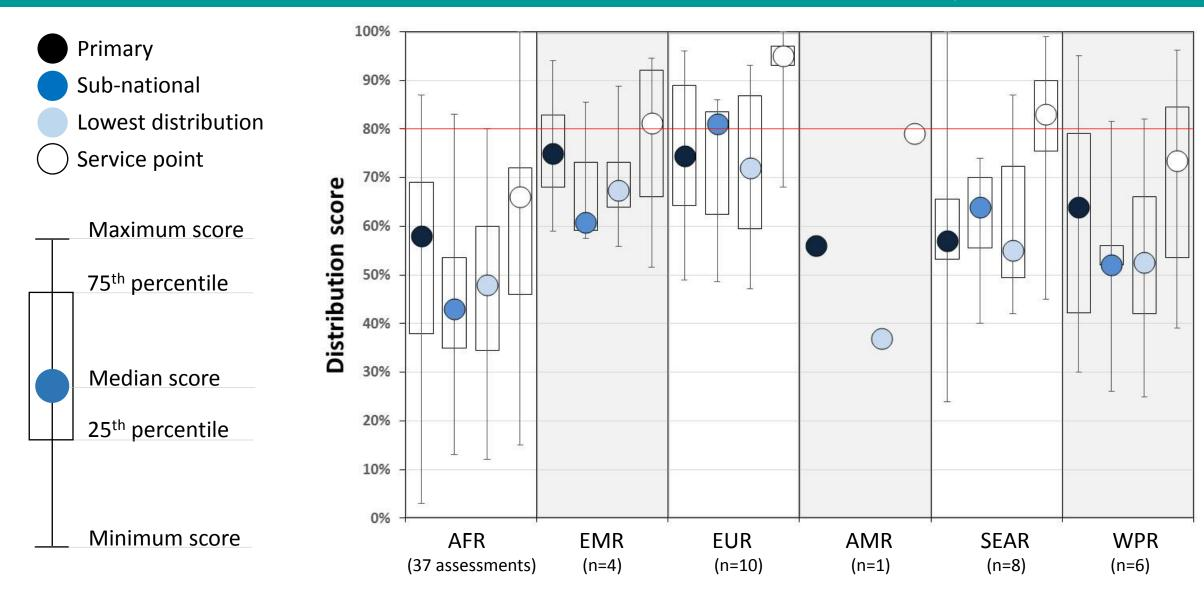


- $\Box$  With a couple of exceptions, none of the regions meet the EVM standard of >= 80% in stock management.
- ☐ The exceptions are the PR, SN and LD levels in EMR; all 4 PR stores and 3 of the 4 SN and LD levels assessed score above 80%.
- ☐ Stock management procedures and performance gets progressively weaker as vaccines flow through the supply chain from PR to SP.

#### E7 Distribution (2010-2013)





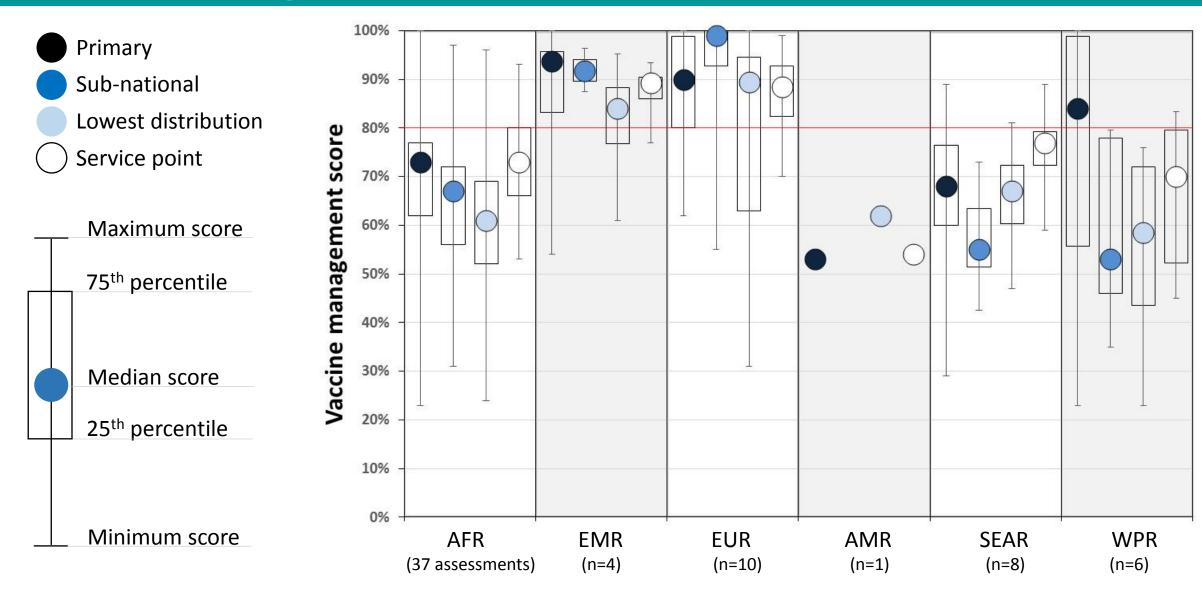


- ☐ In general, all regions perform poorly in the organization of vaccine distribution between the different levels of the supply chain.
- ☐ EMR and EUR countries score slightly higher in general than the countries of other regions.

## E8 Vaccine management (2010-2013)







- EMR and EUR score highly in vaccine management; at each level more than 75% of the countries meet the EVM standard of >= 80%.
- ☐ In AFR, PAH, SEAR and WPR, at each level of the supply chain, less than 25% of countries meet the EVM standard (exception WPR PR).

## **Selected EVM Indicator Scores**

2010-2013

Update: WHO EVM database, December 2014

**EVM** – setting a standard for the vaccine supply chain



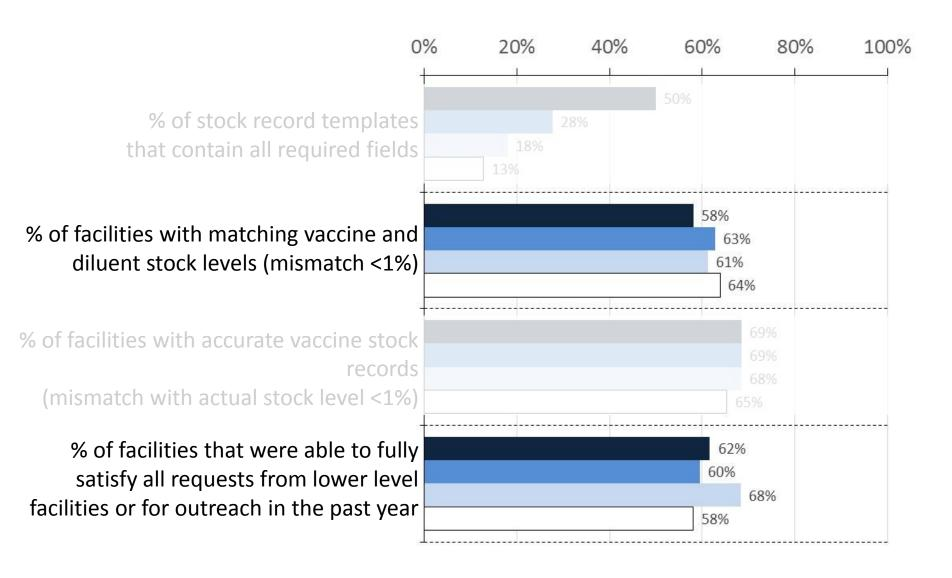


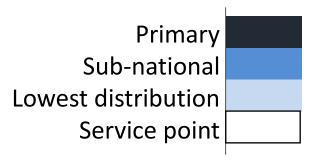


#### **Availability indicators** (2010-2013)





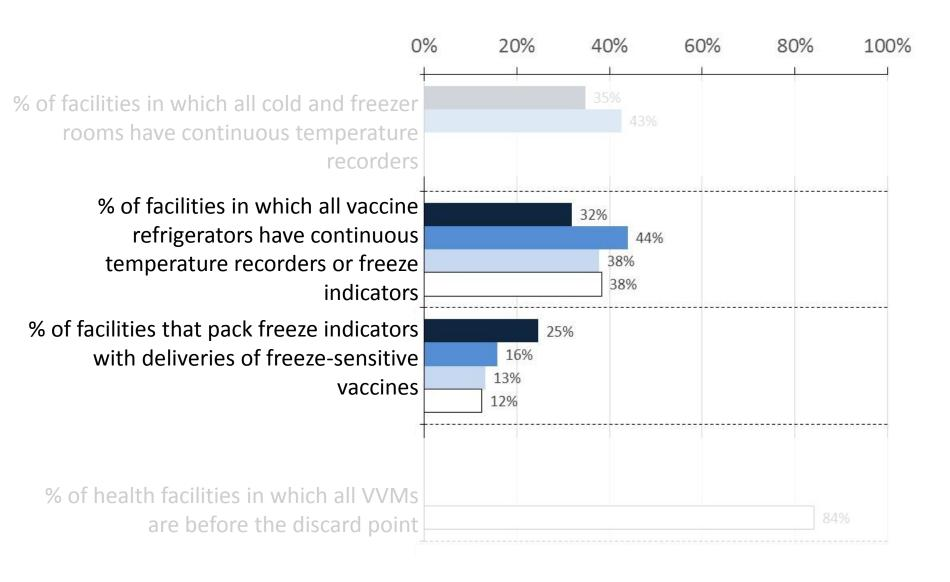


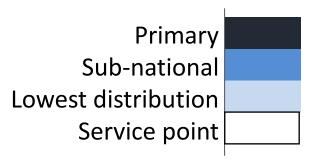


#### **Quality indicators** (2010-2013)





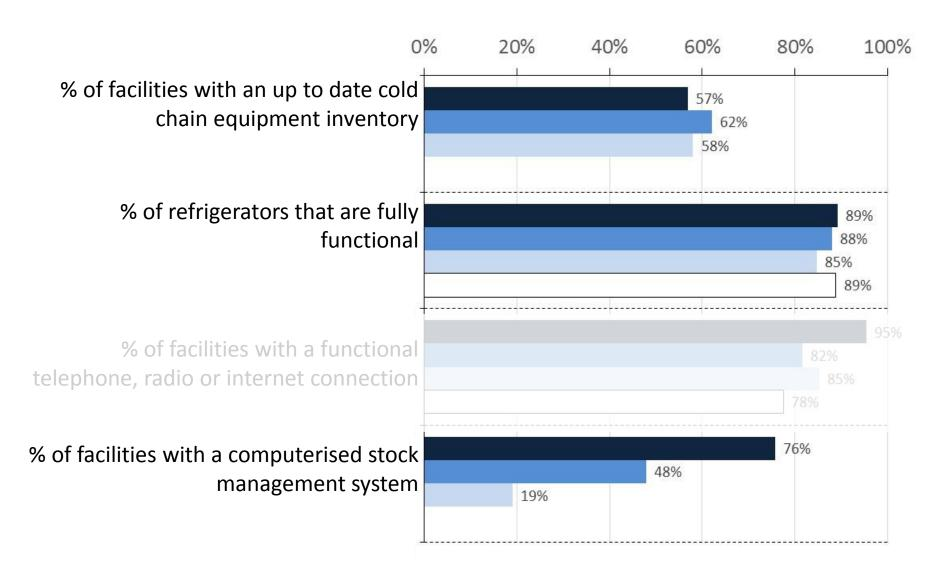





## **Efficiency indicators** (2010-2013)









#### Links





EVM public access website ( http://www.who.int/immunization/programmes systems/supply chain/evm/en/ )

A one-stop shop for all things EVM:

- ☐ Download EVM tools and user guides:
  - Background EVM documents
  - EVM assessor training materials
  - EVM assessment report template
  - EVM site selection tool and user guide
  - EVM Assistant tool and user guide
     This tool facilitates the calculation of available and required storage and transport capacities.
  - EVM Analysis & Recommendations tool
     This tool facilitates the identification of gaps and drafting of recommendations.
- ☐ Link to EVM Assessors website ( <a href="https://extranet.who.int/evm/">https://extranet.who.int/evm/</a>)
  - Download latest versions of the offline assessment tool and questionnaire.
  - Upload completed EVM assessment reports and datasets.
  - This website is for registered EVM assessors only. To register you must first complete a WHO EVM assessor training course.
- ☐ Link to EVM e-learning website

( http://apps.who.int/immunization\_delivery/systems\_policy/logistics/evmlearning/index\_0\_1\_1.php )

- An online training course on how to use the EVM assessment tools.
- This course compliments the formal WHO training course, it does not replace it.
- It is highly recommended that you complete this training BEFORE you start using the EVM tools.

## Thank you

EVM - setting a standard for the vaccine supply chain





