

Vaccine Logistics Management Information System (vLMIS)

http://lmis.gov.pk

Networked Information Systems for Vaccine Logistics

Wasif Raza Mirza, IT Systems Analyst
USAID | DELIVER PROJECT, John Snow, Inc., Pakistan
nabeel@deliver-pk.org , wasif@deliver-pk.org

14 May 2015, Bangkok



Country Overview

Total population: ~196 million

Size: 796,095 sq km

Administrative structure:

04 provinces

143 districts

04 Federally administrated regions

(GB, AJ&K, FATA and ICT)





Challenges in EPI Supply Chain

- Fragmented EPI supply chain
 - No stock visibility in stores due to manual record keeping at all levels from federal to sub-district
 - No batch management based on FEFO and batch tracing and tracking
 - Limited cold chain assets data availability and cold chain capacity linkage with inventory and its working status



Challenges in EPI Supply Chain

- Lack of real time data visibility and data quality
 - Inaccurate immunization coverage data
 - Different vaccine wastage figures
 - Paper based system and HR capacity issues
 - Non dependable basis of forecasting and procurement of vaccine



Challenges in EPI Supply Chain

- No up-to-date cold chain inventory data
 - Fragmented antigen storage in the cold rooms
 - No real time storage capacity linkage with inventory



In a nutshell;

- No evidence based decision making
- Time lag in problem identification to correction of issue
- Lack of implementation of HR accountability at various levels of the EPI program



Inception of vLMIS

- Low measles vaccination coverage in Pakistan, leading to 25,859 cases and 570 deaths attributed to measles between January 2012 and mid-May 2013 *
 - * http://reliefweb.int/disaster/ep-2012-000211-pak
- Federal government requested USAID for the inclusion of vaccine products in LMIS (<u>www.lmis.gov.pk</u>)
- vLMIS was conceived in June 2013 consultative meeting, where stakeholders from Federal EPI, Ministry, Regional/Provincial health departments, GAVI, DFID, BMGF, JICA, UNICEF and WHO gave inputs on the design



Pakistan Placed High Emphasis on Public Health Supply Chains Since 2009





VACCINES

http://w.lmis.gov/pl

After the Measles outbreak in 2012, the Government of Pakistan (GOP) formally requested USAID to support design, development and deployment of vLMIS on the lines of cLMIS, as its 9th recommendation from the federal ombudsman report.....

More

CONTRACEPTIVES

http://c.lmis.gov.pk

ThecLMIS was launched by the Prime Minister of Pakistan in July 2011 as the first web-based LMIS under the ownership of the Government of Pakistan (GOP), and provides contraceptives logistics data for both health and population departments since January 2010..... More

TUBERCULOSIS

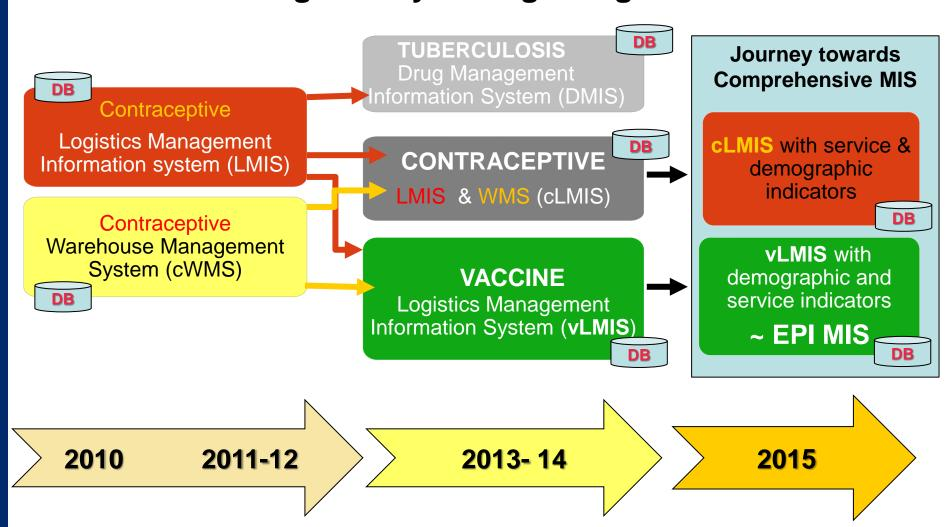
http://t lmis env nk

The Government of Pakistan (NTP/PTP/MNHSRC) with financing and technical assistance from the Global Fund to fight AIDS, Tuberculosis and Malaria (GFATM)and USAID | DELIVER PROJECT launched TB-DMIS in March 2013. TB_DMIS is being reported by More

2014 2011 2013

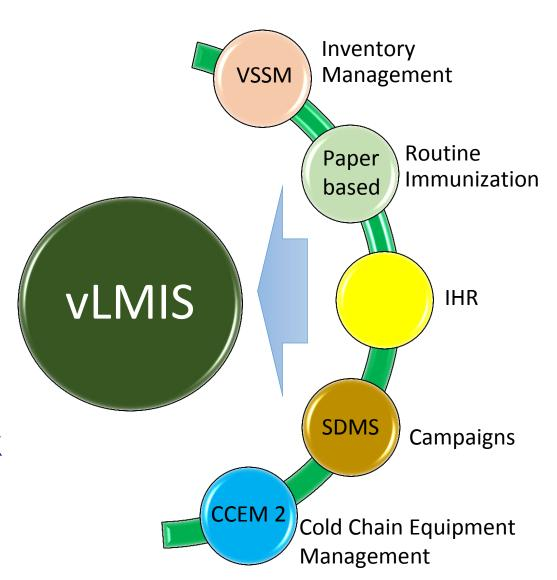


LMIS evolved organically through single codebase



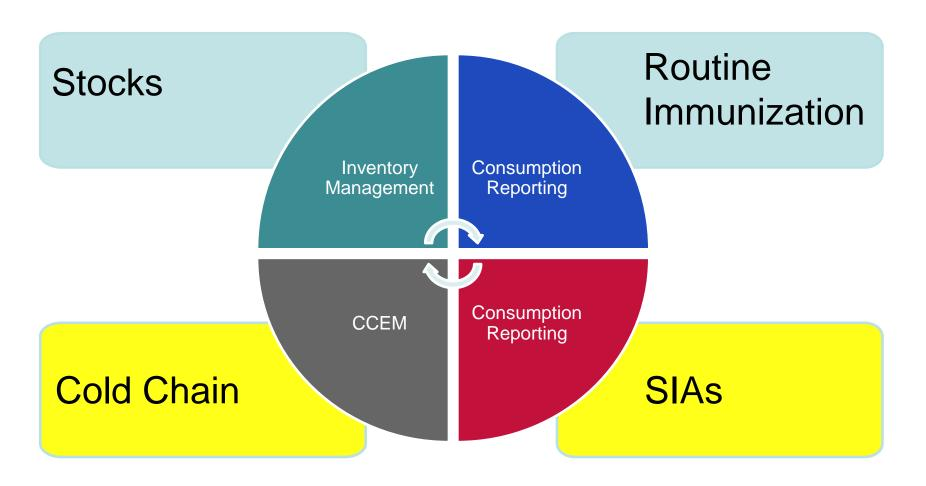
vLMIS is a comprehensive information management system

http://v.lmis.gov.pk





Vaccines Logistics – Four Data Streams





vLMIS is covering EPI functions through out supply chain

Federal EPI

Store:

- Inventory management,
- GS1 bar coding,

Procurement:

Pipeline shipments

Other:

- Cold Chain Management
- Campaigns Management

04 data entry points

(20 DE points)

DE=data entry

Provincial

Store:

- Inventory management,
- GS1 bar coding,

Other:

- **Cold Chain Management**
- **Campaigns Management**

04 DE points at each provincial level

District EPI

Store:

- Inventory management,
- GS1 bar coding,

Other:

- Cold Chain Management
- Campaigns Data Entry

04 DE points at each **District / Agency level** (204 DE points)

UC

- Consumption Reporting
- Stock Position
- Wastages calculation
- Cold Chain Status Reporting

01 DE points at each **UC Cluster level** (550+ DE points)

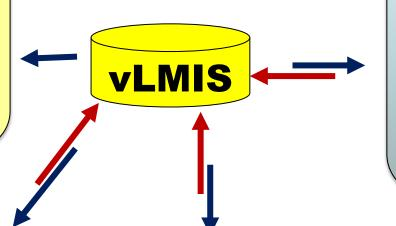
vLMIS Data Flow



Policy Makers

Public Sector Health Managers

Development Partners



Inventory / Cold Chain

Federal EPI Store

Provincial EPI Store

District EPI Store

Sub-District EPI Store

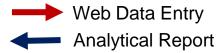
Special Immunization Activities (Campaigns)

District Polio & Measles Control Rooms

Monthly Vaccination Report

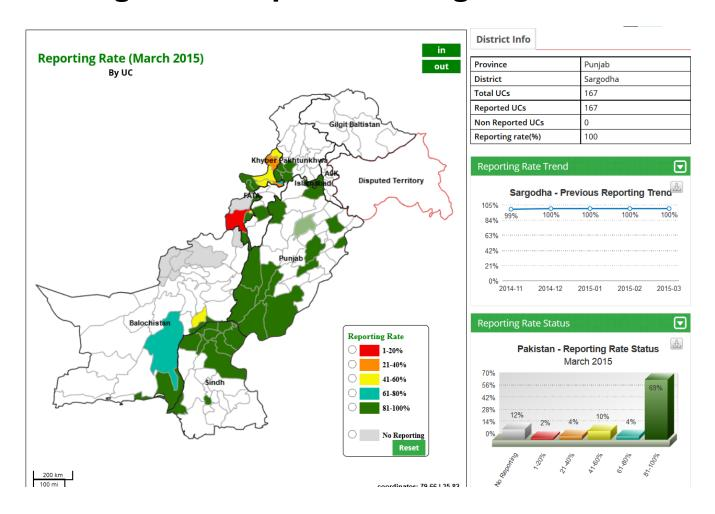
Vaccination - Out reach

Vaccination - Fixed Site





Visualizing national picture at a glance



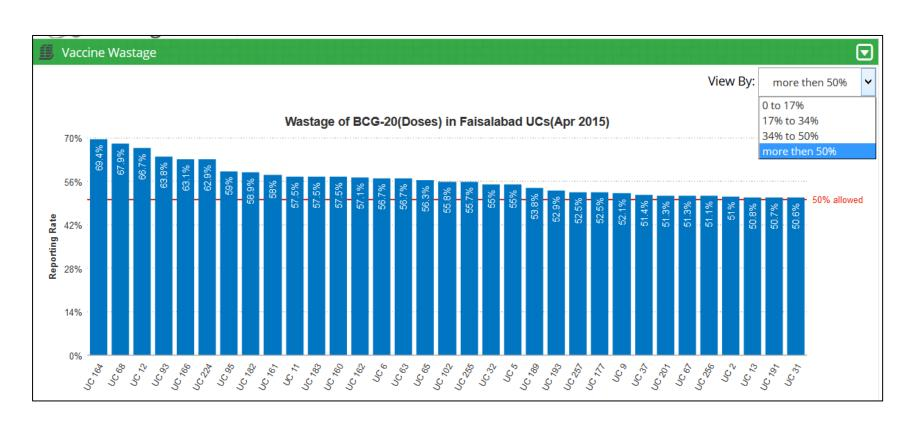


vLMIS is not just a software but a change agent to optimize governance and accountability

- vLMIS design, development, implementation and supportive supervision jointly
- More than 2,000 EPI staff were trained by project trained master trainers of the EPI
 - EPI store staff were trained on inventory management functions like stock receiving, storage, batch management (FEFO) and issuance
 - Vaccinators, computer operators and EPI Centers supervisors were trained as Cluster leads
- Computers, printers, UPS and internet dongles were provided in all EPI stores

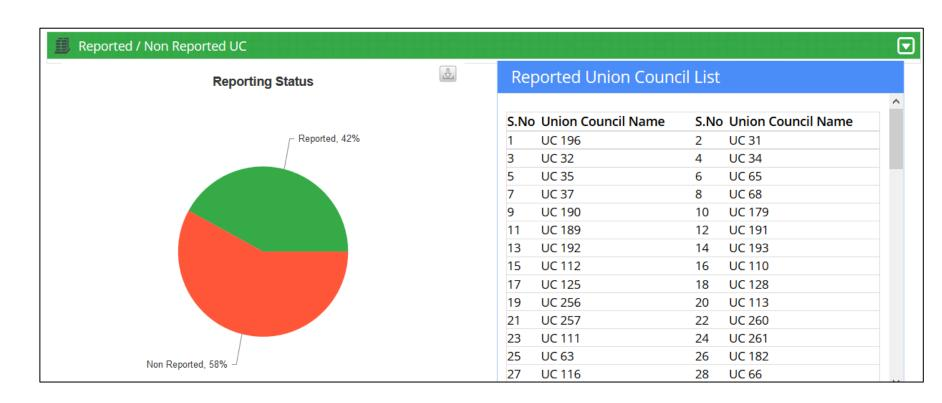


Vaccine wastage trend at the Union Councils





Reporting and non-reporting Union Councils



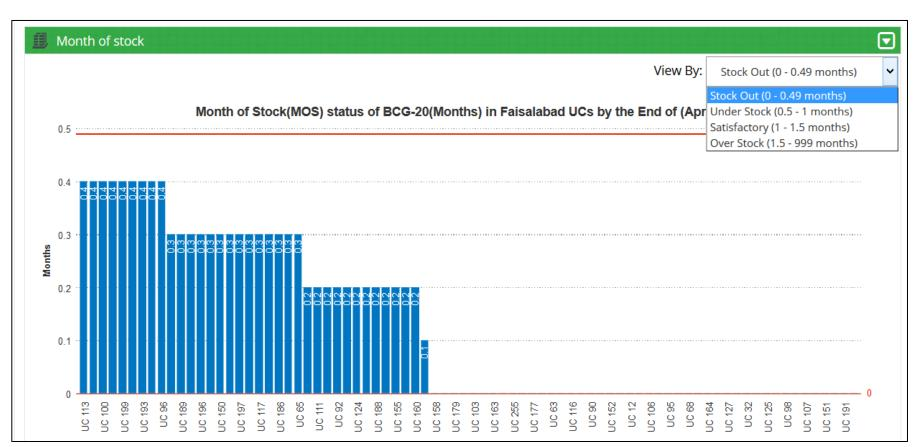


Strengthening Performance Accountability

	Consu	mption	Data	Repor	ting S	tatus (By UC) As c	n(Apr	il-2015	5)			
District	Total			Dec-2014 Reported UCs		Jan-2015 Reported UCs		Feb-2015 Reported UCs		Mar-2015 Reported UCs		Apr-2015 Reported UCs		
	UCs													
Bahawalpur	108	108	100 %	107	99 %	103	95 %	104	96 %	102	94 %	99	92 %	
Dera Ghazi Khan	59	59	100 %	59	100 %	59	100 %	59	100 %	59	100 %	0	0 %	
Faisalabad	289	287	99 %	289	100 %	289	100 %	288	100 %	273	94 %	122	42 %	
Gujranwala	195	194	99 %	194	99 %	194	90 %	194	99 %	193	99 %	104	53 %	
UC Name		Health	Facility			Operat	or		Addr	ess				
<u>1/DNB</u>	ı	RHC Hea	nd Rajka		N	Muhamm	ad Boot	а	RHC H	ead Raj	kan			
106/DB		вни 406	/DB		5	Shafqat /	Ali		THQ Y	azman				
117/DB	-	BHU 113/DB				Shafqat /	Ali		THQ Yazman					
12 B/C		BHU 29/MC			5	Syed Zakir Ali			RHC Dera Bakha					

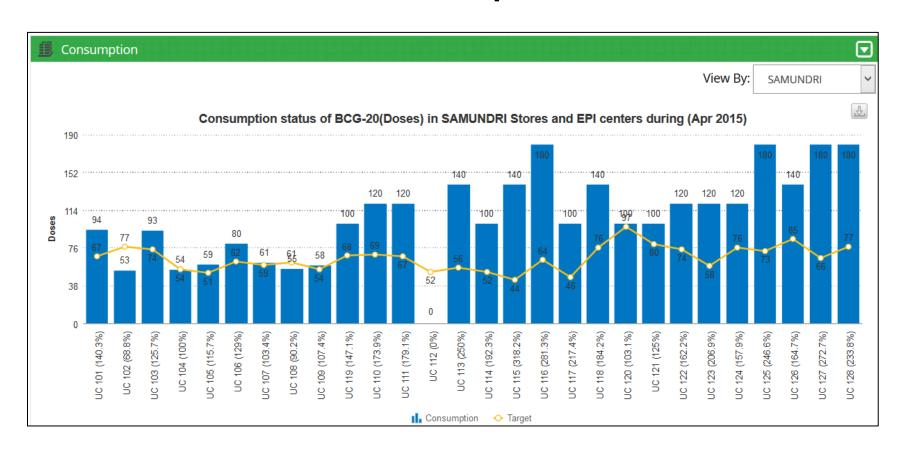


Stock level as per stock over/satisfactory/out status



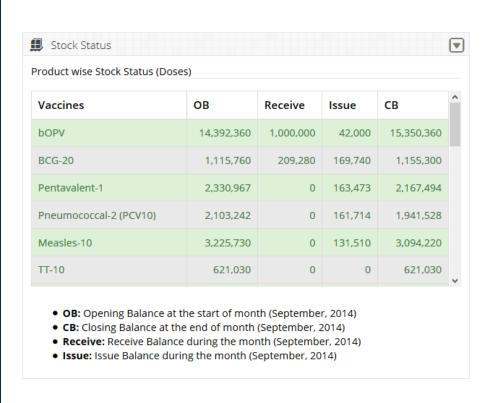


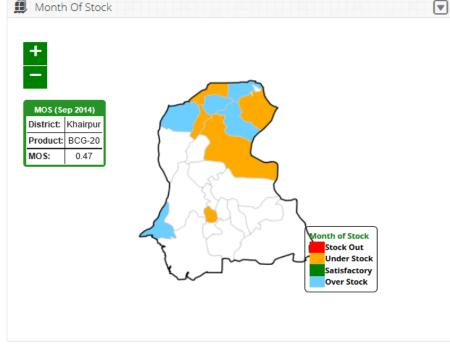
Tehsil wise vaccine's consumption in UCs





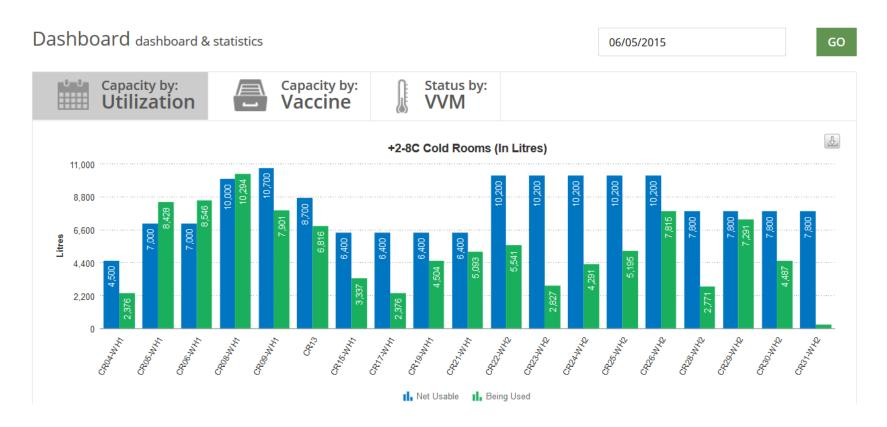
Stock position of district stores





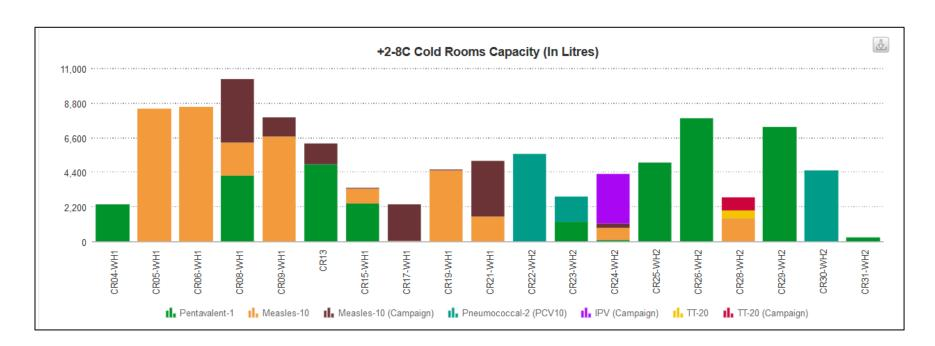


Cold Chain Capacity





Antigen wise distribution

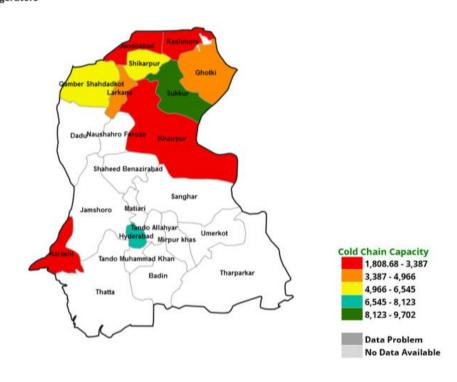




Cold chain capacity in liters in different districts

Cold Chain Capacity

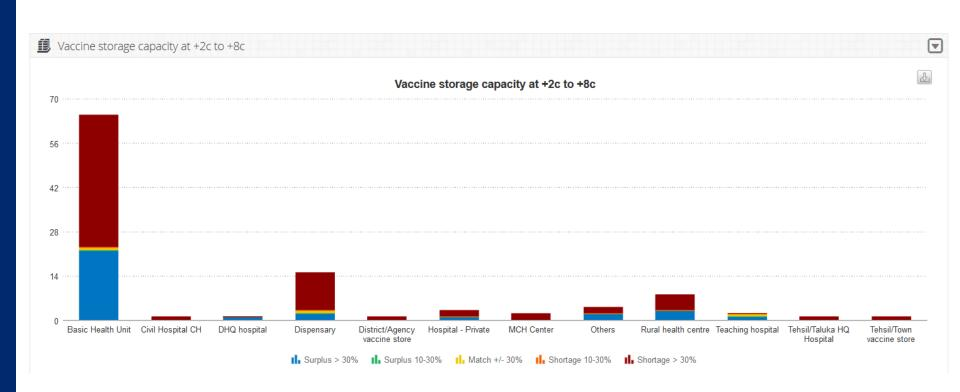
ILR/Refrigerators



Printed Date: 23/10/2014 24



Vaccine storage capacity w.r.t facility types





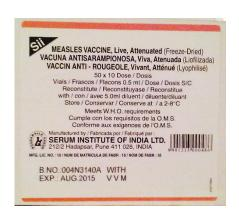
GS1 Bar coding

- Directorate Central Warehouse, Karachi is using preprinted non-GS1 Bar codes for tracking contraceptive commodities since Aug 2012
- Logistics management information system (LMIS) is being used as a central database to store and share barcode information (batch number) for any particular product
- Vaccine and Contraceptive LMIS Release 2 was mandated with bar code tracking of commodities
- GS1 barcode Pilot is planned from Dec14 to May15



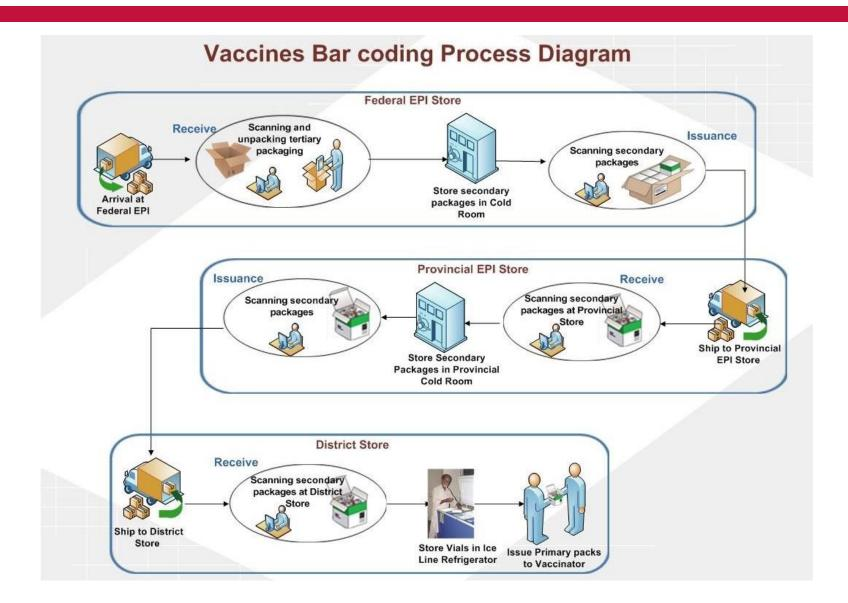
Pilot Products

Vaccine (Measles & Tetanus Toxoid)





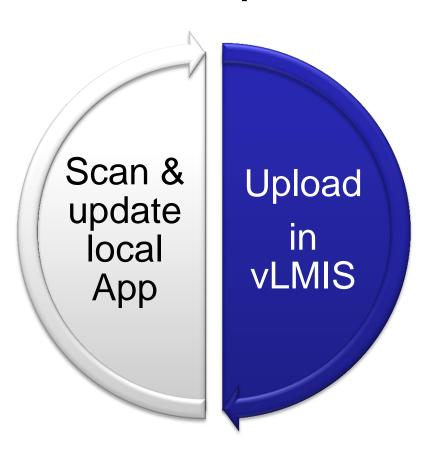






Scanning Device & Concept







What have we learned WITH GS1 Bar Coding

 Bar code suitable for National & Provincial but not district level due to unavailability of barcode on subsecondary package

	Healthcare Product	
Primary packaging (one vial)		No Bar code
Sub-Secondary packaging (multipack - 1 box of 50 vials each)		No Bar code 50 Vials
Secondary packaging (6 multipacks of 50 vials each)		GS1-DataMatrix 300 Vials
Tertiary packaging – (4 multipacks of secondary packaging)		GS1-128



Serialization and Delimiter Character

- For complete tracking of products, serialization is key to accuracy as it avoids double scanning and tracing of batches through out the supply chain
- GS1- DataMatrix from SII has no delimiter character while parsing scanned string to separate variable length serial number and the batch

```
GTIN: (01) 08901213032357

EXP: (17) 170300

B.NO: (10) 019B4006A


S.NO: (21) S9PC3GC42DDH5GNKG3VJ
```



Quality of bar code

- Bar codes need to be printed on paper sticker instead of rough box surface.
- Suppliers may consider quality of bar codes issue like no, skewed and deformed bar codes









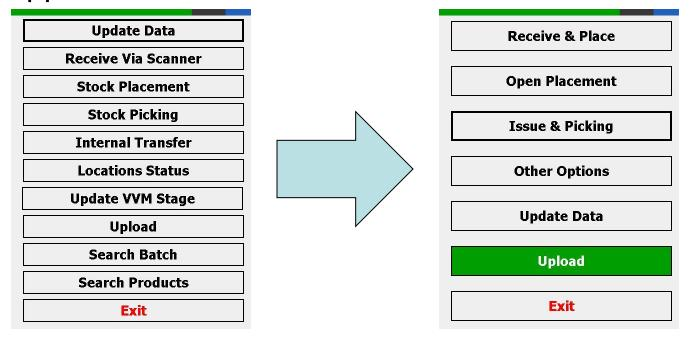
Mix batches and lose products

- Mix batch in a secondary box requires multiple bar codes or needs to be avoided
- Sub-national consignments must be packed/distributed as per the quantity of secondary package and must not contain any lose products



Simplification of vLMIS Scanner App

Simplification and enhancement of bar code scanner application



Before Pilot Current 34



Helpdesk Support Mechanism

Support email i.e.
 support@lmis.gov.pk

 Mantis open source application to log support tickets

- HR deputed to receive support calls
- Strong liaison with provincial program teams





Pakistan vLMIS is multi dimensional, multi level EPI need based IS with GS1 bar coding & GIS capability

- Walk, talk and shoulder with the Government and partners for the highest ownership
- We do not need to re-invent as it is an open source, countries may adapt in their local context
- Multi-donor efforts should exploit the experiences of vLMIS for strengthening routine immunization efforts
- Multi level data review, OTJ training and field monitoring and supportive supervision are must
- Industry should respond to bar coding requirement of all antigen for accountable country level supply chain
- Right technology at the right time and the right place 36



Before Reforms in Federal EPI Store















After Reforms in Federal EPI Store













Thanks

For more information

www.deliver.jsi.com www.lmis.gov.pk